WHEEL LOADER 457S






ENGINE POWEROPERATING WEIGHTTIPPING LOAD282hp (210kW)19,551kg10,468kg

LOADS MORE PRODUCTIVITY.

Choose between Standard Power Mode (224hp/I67kW) for greater fuel efficiency, or Dynamic Power Mode (282hp/210kW) for increased productivity.





LOADS MORE



PERFORMANCE

Our 6 speed powershift transmission with lock up, provides improved acceleration, hill climbing performance and factor, cycle times, whether it's

faster cycle times whether it's in the yard or on the road.

LOADS MORE VERSATILITY.

The 457S is available with either standard lift and high lift arms. An optional tow hitch with integrated camera, provides even greater versatility.








CAPABILITY

Up to two auxiliary services can be specified to allow a wide range of attachments to be utilised.


LOADS MORE COMFORT.

Our proven JCB CommandPlus cab is fitted as standard on the 457S. The spacious 3.4m³ cab provides excellent all-round visibility and a well laid out, ergonomic interface.





LOADS MORE FEATURES



A set and forget steering column and full colour LCD display, put you comfortably in control.

LOADS MORE UPTIME.

A large single-faced widecore cooling pack with automatic reversing fan removes build up chaff ensuring an optimum working temperature.





LOADS MORE RANGE

With an auxiliary fuel tank, the machine is able to hold over 400 litres of fuel for maximum uptime.

LOADS MORE QUALITY.

Advanced manufacturing techniques, including robot welding, accurate machining of componentry and precision paint technology, provide you with a robust, long-lasting machine.



LOADS MORE STRENGTH



Both our fuel and hydraulic tanks are integrated into the chassis, for added protection and strength.

WHEEL LOADER 457S



SPECIFICATION.

Engine power	
	282hp (210kW)
Transmission	6-Speed Powershift with Lock-up
Travel speed	40kph
Hydraulics	2x I53 I/min pumps
FTTL (Full Turn Tipping Load)	10,468kg
Operating Weight	19,551kg (with 3.3 ³ GP shovel)

FITTED AS STANDARD

OTANIDADD FEATUDEO

STANDARD FEATURES.

- Cummins Stage V Engine
- Heavy duty axles
- 710/75R32 Agricultural tyres
- CommandPlus cab (High Spec)
- Widecore cooling with auto reverse fan
- Single lever joystick control
- Hydraulic Locking quickhitch
- Smoothride System
- LiveLink Telematics
- 6-Speed Powershift Transmission with Lockup



JCB 457S WHEEL LOADER

GET LOADS MORE FROM THE JCB 457S WHEEL LOADER

FIND OUT MORE

REQUEST A QUOTE



29804 / en-GB / Issue I

©2022 J C Bamford Excavators Ltd.

UCB